# Research J ISSN(e): 2413-05 Vol. 8. Issue, 3. 1

# Research Journal of Education

ISSN(e): 2413-0540, ISSN(p): 2413-8886

Vol. 8, Issue. 3, pp: 50-57, 2022 URL: https://arpgweb.com/journal/journal/15 DOI: https://doi.org/10.32861/rje.83.50.57



Original Research Open Access

# Addressing the Anxiety of the Junior High School Students in Sta. Teresita National High School Amidst the Covid-19 Pandemic

Israeli D. Bonite (Corresponding Author)

Master Teacher-I, Sta. Teresita National High School, Schools Division Office, Batangas Province, Philippines Email: <a href="mailto:israeli.bonite@deped.gov.ph">israeli.bonite@deped.gov.ph</a>

#### Atena A. Rivera

EdD. Principal-IV, Sta. Teresita National High School, Schools Division Office, Batangas Province, Philippines Lecturer/Professor, Batangas State University, Golden Gate Colleges, Batangas City, Philippines

Article History

Received: 1 March, 2022 Revised: 3 June, 2022 Accepted: 8 July, 2022 Published: 15 July, 2022

Copyright © 2022 ARPG & Author This work is licensed under the Creative Commons Attribution International

BY: Creative Commons
Attribution License 4.0

# **Abstract**

The threat of the Novel Coronavirus (COVID-19) is not solely focused on one's physical health, it has also affected one's mental health. Studies suggest that COVID-19 led to a heightened level of anxiety (Racine *et al.*, 2021). This study attempted to assess the level of general anxiety, the anxiety caused by the COVID-19 pandemic, and academic-related anxiety of the junior high school students of Sta. Teresita National High School for the school year 2020-2021. An online survey was conducted utilizing the General Anxiety Disorder -7 (GAD-7) screening tool together with questions on COVID-19 and academic-related anxiety. The respondents of the study were 290 junior high school students, which were selected randomly from the total population of 1,179. The study showed that 53% of the male students experience only Minimal Anxiety, while 38% of the female students experience Mild Anxiety. Additionally, the data showed that the majority of the students (54.25%) have experienced an increase in anxiety due to the COVID-19 pandemic. It can also be noted that 44.14% stated that they were having difficulty adapting to the Modular (Printed) Distance Learning, 43.10% expressed difficulties in answering the Self-Learning Modules (SLMs) and 48.62% affirmed that they experience difficulty in concentrating on their lessons. To address the anxiety of the junior high school students, the proponents recommend the utilization of Project EASED (Easing Academic Stress Experienced During pandemic) to control the anxiety of the students through Art activities.

Keywords: COVID-19; General anxiety; Academic-related anxiety.

#### 1. Introduction

The Novel Coronavirus (COVID-19) which started in China has wreaked havoc all over the world and the Philippines is one of the countries that has been hugely affected by the pandemic. The threat to physical health has extensively affected the various sectors of our society. The economy struggled when the business sector plummeted; the health sector strained to its near limits; the educational sector explored diverse options to maintain quality education during the pandemic; these are some of the many changes brought about by the COVID-19 pandemic. And aside from the threat to physical health, stress and anxiety are also undeniable.

The Department of Education is one of the government agencies in the country that has adapted to the emerging needs of the new normal caused by the COVID-19 pandemic. The drastic change from face-to-face classes to distance learning modalities was not an easy adjustment for the students. The routines that the students follow regularly were disrupted abruptly, and the unexpected changes in their daily routine put a strain on their mental health (Lee, 2020). The toll on the student's mental health directly affects their motivation, concentration, and social interactions (Unger, 2007).

In Sta. Teresita National High School, the teachers and administrator conducted the Learner's Enrollment Survey Form (LESF) to determine the distance learning modality that the students and parents prefer. There were 1,179 LESF respondents and based on the results, the students and parents prefer the Modular (Printed) Distance Learning. The radical shift of learning modality from Face-to-Face to Modular (Printed) Distance Learning has driven the proponents to conduct a study that aims to identify the severity levels of anxiety symptoms related to the pandemic, and anxiety related to academic concerns. The proponents sought to address this through the implementation of project EASED (Easing Academic Stress Experienced During pandemic). This project aims to provide art-related activities that would help in controlling the anxiety experienced by the students.

# 2. Literature Review

This presents literature on gathered information from electronic sources that support the underlying concepts of the present research.

The most common psychological disorder among school-aged children and adolescents worldwide is Anxiety (Costello *et al.*, 2003). It has affected students of different age groups, gender, and social standing (Deb *et al.*, 2010). The current health crisis we are facing today has created a lot of concern leading to an increased anxiety level (Roy *et al.*, 2020).

In the Philippines, schools were closed since March 2020; the educational approach shifted from face-to-face to distance learning. Its closure triggers a sense of uncertainty among students and intensifies the mental health challenges (Hossain *et al.*, 2019). Anxiety is the strongest direct predictor of performance among students. The students with higher anxiety achieved less in the examination and showed higher procrastination scores (Macher *et al.*, 2012). Academic-related concerns during pandemic increased the anxiety experienced by the students. The problems with electricity and the internet are one of the main concerns of the students. Some students also find it difficult to motivate themselves to do the assessments due to the different atmosphere (Karal *et al.*, 2010).

Addressing anxiety may be done in various ways. The most common way to deal with it is through therapy but, due to the stigma attached to this, people afflicted with it sometimes opt to look for alternative ways to cope with the mental illness. Expressive art therapy is one alternative method that utilizes creativity to facilitate creativity in treatment. Art therapy has been described to be helpful in trauma work, as it enables the processing of traumatic experiences by accessing and integrating traumatic memories. It has also been researched to improve positive symptoms of emotional control, interpersonal relationships, and body image (Schouten *et al.*, 2015). Color therapy is another way to control anxiety. It combines elements of art therapy and meditation. It was concluded that coloring Mandalas reduce anxiety, as the act of coloring the symmetrical form of the Mandala with its repeating patterns and complexity purportedly helps to draw individuals into a state similar to meditation (Curry and Kasser, 2005).

# 3. Research Question

This study aimed to determine and address the anxiety of the Junior High School students in Sta. Teresita National High School during the COVID-19 pandemic.

Particularly, this study pursued to answer the following questions:

- 1. What is the level of general anxiety of students in terms of:
- a. Age
- b. Gender
- c. Grade Level
- d. Social Class
- 2. How did the COVID-19 pandemic affect the anxiety experienced by the students?
- 3. How severe is the academic-related anxiety experienced by the students during this COVID-19 pandemic?
- 4. What art activities may be proposed to address the anxiety of the junior high school students?

# 4. Scope and Limitation

This study was conducted at Sta. Teresita National High School during the academic year 2020-2021 when the COVID-19 pandemic was at its peak. Its focus was to determine the level of COVID-19 and academic-related anxiety experienced by the junior high school students; it

does not cover other mental illnesses such as depression and PTSD (Post-Traumatic Stress Disorder). It also focuses on providing activities that will help in controlling the student's anxiety.

# 5. Research Methodology

This part presents the research design, subjects of the study, description of the instrument, the procedure employed in accumulating data, and statistical tool utilized in this study.

#### 5.1. Sampling

The respondents of the study were 290 junior high school students of Sta. Teresita National High School for the school year 2020-2021, which were selected randomly using a 95% confidence level with a margin error of 5% from the total population of 1,179.

#### **5.2. Data Collection**

The study utilized an online survey questionnaire that focuses on socio-demographics, General Anxiety Disorder (GAD), anxiety caused by COVID-19, and academic-related Anxiety.

#### 5.2.1. Construction of Instrument

The researchers worked collaboratively to obtain the suitable tool appropriate in determining an individual's General Anxiety Disorder. In constructing the online survey questionnaire, the researchers adopted the National HIV Curriculum's General Anxiety Disorder 7-item (GAD-7) screening tool.

#### **5.2.2.** Validation of Instrument

The researchers collaborated with junior high school Grade Leaders (GL) and meticulously deliberated on the factors that causes COVID-19- related anxiety and academic-related anxiety to students. The collaboration led to the re-evaluation and re-validation of the items in the online survey questionnaire that tremendously helped the study.

#### 5.2.3. Administration of Instrument

The researchers randomly selected 290 junior high school students from a total population of 1,179; they requested the assistance of the grade 7 to grade 10 advisers to disseminate the link of the online survey to their students. The researchers requested the respondents to answer the items in all honesty and that the result of the study is treated confidentially.

# 5.2.4. Scoring Instrument

The following cut-offs correlate with level of anxiety severity:

GAD-7 Score	Interpretation
0-4	Minimal Anxiety
5-9	Mild Anxiety
10-14	Moderate Anxiety
greater than 15	Severe Anxiety

**Source:** https://www.hiv.uw.edu/page/mental-health-screening/gad-7

#### 5.3. Data Analysis

The data gathered was subjected to Descriptive analysis.

Percentage. This was used to determine the percentage of respondents in each demographic variable.

Mean. This was used to assess the level of General Anxiety of the junior high school students per grade level.

# 6. Discussion of Results and Recommendation

This part delivers the presentation of statistical data relative to the problem posted in the Statement of the Problem. The corresponding analysis and interpretation of data are incorporated in this portion of the study.

Q1. What is the level of General Anxiety of students in terms of age, gender, grade level and social class?

The researchers compared the mean of the General Anxiety Level of the students in terms of age, gender, grade level, and social class. The percentage was also applied to determine the proportion of respondents in each demographic variable.

**Table-1.** Demographic variables in association with General Anxiety Disorder -7 (GAD-7)

Variable	n (%)	Minimal Anxiety	Mild Anxiety	Moderate Anxiety	Severe Anxiety
		n (%)	n (%)	n (%)	n (%)
Age					
12-13	121	60	41	16	4
	(42%)	(50%)	(34%)	(13%)	(3%)
14-15	99	30	35	24	10
	(34%)	(30%)	(35%)	(24%)	(10%)
16-17	60	20	17	15	8
	(21%)	(33%)	(28%)	(25%)	(13%)
18-19	10	1	4	3	2
	(3%)	(10%)	(40%)	(30%)	(20%)
Mean		30.75%	34.25%	23.00%	11.50%
Gender					
Male	98	52	18	24	4
	(34%)	(53%)	(18%)	(24%)	(4%)
Female	192	61	73	40	18
	(66%)	(32%)	(38%)	(21%)	(9%)
Grade Level					
Grade 7	71	31	28	11	1
	(24%)	(44%)	(39%)	(15%)	(1%)
Grade 8	87	45	20	14	8
	(30%)	(52%)	(23%)	(16%)	(9%)
Grade 9	63	19	25	13	6
	(22%)	(30%)	(40%)	(21%)	(10%)
Grade 10	69	16	25	20	8
	(24%)	(23%)	(36%)	(29)	(12%)

Social Class					
Lower Class	86	35	29	17	5
	(30%)	(41%)	(34%)	(20%)	(6%)
Middle Class	166	74	49	28	15
	(57%)	(45%)	(30%)	(17%)	(9%)
Upper Class	38	18	11	5	4
	(13%)	(47%)	(29%)	(13%)	(11%)

As gathered from table 1, the majority (34.25%) of the students aged 12-19 experience Mild Anxiety. The data also revealed that the majority (53%) of the male students experience only Minimal Anxiety, while the majority (38%) of the female students experience Mild Anxiety. In terms of the Grade Level, the data shows that for grade 7, majority (44%) of the students only experiences Minimal Anxiety; for grade 8, the majority (52%) of the students also experiences Minimal Anxiety, while for the grade 9 students, the majority (40%) of the students experiences Mild Anxiety and for grade 10, it can also be seen that majority (36%) of the students experiences Mild Anxiety. The result also establishes that the majority (41%) of the students who belonged to the Lower Class experiences Minimal Anxiety, the majority (45%) of students who belonged to the Middle Class also experiences Minimal Anxiety, and majority of the students who belonged to the Upper Class experiences Minimal Anxiety as well.

The result of table 1, corresponds with the study of Deb, S., & Walsh, K., that anxiety affect students of different age groups, gender, and social standing (Deb et al., 2010).

# Q2. How did the COVID-19 pandemic affect the anxiety experienced by the students?

To determine if there was an increase, decrease, or unchanged level of anxiety caused by the COVID-19 pandemic, the proponents used percentage to ascertain the proportion of students who experienced changes in their anxiety level. The researchers also used the Mean score to compare the changes in the anxiety of the students per grade level.

**Grade Level** n (%) Increased level of Decreased level of Anxiety level remained the Anxiety n (%) Anxiety n (%) same n (%) Grade 7 71 46 14 (24%)(65%)(15%)(20%)Grade 8 87 51 13 23 (30%)(59%)(15%)(26%)Grade 9 63 33 10 20 (22%)(52%)(16%)(32%)Grade 10 69 28 14 27 (24%)(41%)(20%)(39%)54.25% 16.50% 29.25% Mean

Table-2. COVID-19 related anxiety

Table 2 illustrates the COVID-19 related anxiety experienced by the students. It shows that the majority (54.25%) of the students experienced an increased level of anxiety, while 16.50% of the students stated they experienced a decrease of anxiety and 29.25% of the students stated that their anxiety level remained the same despite the pandemic.

The result of table 2 coincides with the conclusions of the Study of knowledge, attitude, anxiety & perceived mental healthcare need in Indian population during COVID-19 Pandemic wherein Roy, D., Tripathy, S., Kar, S., Sharma, N., Verma, S., and Kaushal, V, stated that the psychological and emotional impact caused by the COVID-19 pandemic was evident and it has created a lot of concern for people leading to an increased anxiety level.

# Q3. How severe is the academic-related anxiety experienced by the students during this COVID-19 pandemic?

The researchers computed for the percentage to determine the severity of academic-related concerns of the students.

Table-3. Severity level of academic-related anxiety

Academic Related Concern	n (%)	None n (%)	Mild n (%)	Moderate n (%)	Severe n (%)
Difficulty in adapting to the Modular (Printed) Distance Learning	290	80	67	128	15
	(100%)	(27.59%)	(23.10%)	(44.14%)	(5.17%)
Difficulty in answering the learning tasks in the Self-Learning Modules (SLMs)	290	63	86	125	16
	(100%)	(21.72%)	(29.66%)	(43.10%)	(5.52%)
Difficulty in concentrating in lessons	290 (100%)	70 (24.14%)	66 (22.76%)	141 (48.62%)	13 (4.48%)

As reflected on table 3, majority of the students experience moderate level of academic-related anxiety; 44.14% of the students stated that they experience Moderate anxiety in terms of adapting to the Modular (Printed) Distance Learning, 43.10% of the students also expressed that they experience Moderate anxiety due to the difficulty in answering their SLMs, and 48.62% of the students also stated that experience Moderate anxiety caused by the difficulty in concentrating on their lessons.

In relation with the result of table 3, it may be constructed that this result concurs with the study of Hasan Karala, Ayça Çebi, and Memnüne Pekşen wherein they concluded that academic-related concerns during pandemic increased the anxiety experienced by the students.

#### Q4. What art activities may be proposed to address the anxiety of the junior high school students?

The researchers referred to the study of Schouten, de Niet, Knipscheer, Kleber, and Hutschemaekers that concluded that art therapy enables the processing of traumatic experiences. The proponents also referred to the study of Curry & Kasser that concluded that coloring Mandala helps to draw individuals into a state similar to meditation.

Table 4 presents that art activities that will be used in Project EASED (Easing Academic Stress Experienced During pandemic).

Table 4. Action plan in addressing the students' anxiety Project EASED (Easing Academic Stress Experienced During pandemic)

Objectives	addressing the students' anxiety Project EASEI  Activities	Person(s)	Timeline	Success
•		Involved		Indicator
Minimize the	Provide art-related activities that	School head	Year round	The percentage
percentage of	will help in controlling the anxiety	Teachers		of mild
students who	experienced by the students.	Parents		academic-
experience mild				related anxiety
academic-related				
anxiety by 50%.				
	1. Gratitude journaling.			was reduced to
	The habit of recording and reflecting on things that we are			50%.
	grateful for. In essence, we are			
	rewiring the brain to focus			
	more on the positive aspects of			
	our life and build up resilience			
	against negative situations.			
	2. 1 Minute brain dump.			
	A mind clearing tool to get a			
	fresh perspective.			
	3. Mind and Body Connection			
	The mind and body are closely			
	connected and can influence			
	each other in a feedback loop whereby the mind creates			
	feelings of tension in the body,			
	and heightened feelings in the			
	body leads to overthinking in			
	the mind.			
	4. Mind Map Anxiety.			
	To sift through the mind and			
	identify the thoughts and			
	beliefs that contribute to stress.			
	It is used to reflect and			
	organize the tangle of thoughts			
	in our head.  5. Be Positive!	-		
	Another tool that is used to re-			
	wire our brain so that we			
	would focus on the positive			
	things in life instead of the			
	negative and the challenges in			
	our lives.			
	6. Inside out's emotion chart.			
	This chart will help us in			
	determining what we're feeling so that we can address			
	it properly.			
	7. What's in your Heart?			
	Identification of feelings			

promotes health expression of emotion.
8. My Family / My Friends Another tool used to help us focus on the positive things in life.
9. Comfort castle.  This activity will help us to identify the things that calm us so that we can use those activity whenever we feel anxious.
10. Coloring Mandala.  Coloring Mandala helps to draw individuals into a state similar to meditation

# 7. Recommendation


Based on the result, the following recommendations are offered:

- 1. Create an art therapy booklet that will help the students to control their anxiety.
- 2. Monitor the anxiety level of the students through the General Anxiety Disorder -7 (GAD-7) screening tool.
- 3. Other schools may utilize Project EASED to address their learners' anxiety.

# 8. Dissemination and Advocacy Plans

This part presents the method on how project EASED will be disseminated to the junior high school teachers and students of Sta. Teresita National High School. The research findings will be presented to all the junior high school teachers through virtual LAC. The project EASED booklet will be printed and will be distributed to the students together with their self-learning modules (SLMs).

**Project EASED Output** 





What are the things that are making you feel tad today? Write down all the negative things you are feeling at the moment. After writing down all the negative things you are feeling look at your graittude journal one again to remind you of the things that you should be thankful for despite all the negative things in your life.



# Mind Body Connection

The mind and body are closely connected and can influence each other in a feedback loop whereby the mind creates feelings of tension in the body, and heightened feelings in the body leads to overthinking in the mind.

In this exercise, take a minute to reflect on physical feelings in your own body in this moment and consider if your body is feeling any tension, pain or discomfort in any areas.





# Mind Map Anxiety



Positive

Now it's time to be positive! With all the things that's causing you anxiety, write down all the positive things in your life. Doing this will help you shift your focus on the positive side of your life.



#### Inside out Emotional Chart

Are you confused on what you are feeling ay, the moment? Does it feel like you are feeling a lot of negative emotions all at once? Look at this emotional chart to help you identify what you are feeling as, the moment.




#### What am I feeling right now? Why am I feeling it?



#### What's in your Heart?


Take a moment to reflect on the things that makes your heart happy. What things makes it feel good? Also, think of things that makes you feel and, angry, or worried. What images and colors come to mind when they think about these things? Color your heart according to the emotions you've feeling at the moment.



#### My Family | My Friends

Draw your family or your friends and represent them on what they are to you and how they help you in times difficult time.

Example: If your mother always steers you to the right direction, you can draw a map to represent her, if your friends always make you feel happy when you're feeling down you can draw a clown to represent them.



# Comfort Castle

Write the things that makes you feel positive emotions in the castle and color it according to the emotions you are feeling about it. [ex. talking with friends, spending time with family, listening to music, watching movies/series, eating delicious food, exercising, playing online games, reading books!

# **Color Emotion**




#### Coloring Mandala

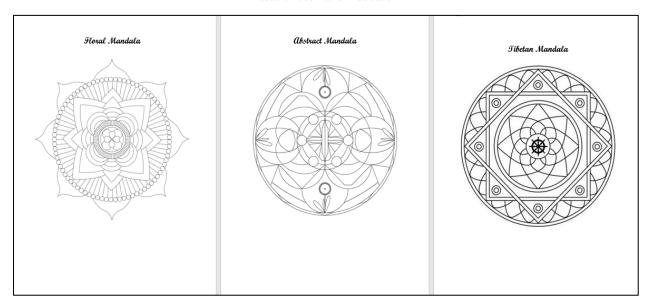
Mandalax are commonly used as an aid to meditation and as an advanced anti-stress therapy.

#### Star Mandala



#### Celtic Mandala





#### Acknowledgement

The researchers would like to express their heartfelt appreciation and gratitude to the significant people for their help to finish this piece of work.

Dr. Luisito L. Cantos, the PSDS of the District, in his passion to pursue this research undertaking.

To the Junior High School advisers who disseminated the link of the online survey to their students.

To the families and friends of the researchers for their love, inspiration, and support.

To all named and unnamed personae for your prayers and support.

Above all, to our God the Master and the Divine Providence for the blessings of life, love, health, wisdom and time during the conduct of this study

To God the Glory is all Yours!

#### References

- Costello, E. J., Mustillo, S., Erkanli, A., Keeler, G. and Angold, A. (2003). Prevalence and development of psychiatric disorders in childhood and adolescence. *Archives of General Psychiatry*, 60(8): 837. Available: <a href="https://doi.org/10.1001/archpsyc.60.8.837">https://doi.org/10.1001/archpsyc.60.8.837</a>
- Curry, N. A. and Kasser, T. (2005). Can coloring mandalas reduce anxiety? *Art Therapy*, 22(2): 81–85. Available: <a href="https://doi.org/10.1080/07421656.2005.10129441">https://doi.org/10.1080/07421656.2005.10129441</a>
- Deb, S., Chatterjee, P. and Walsh, K. (2010). Anxiety among high school students in India: Comparisons across gender, school type, social strata and perceptions of quality time with parents. *Australian Journal of Educational and Developmental Psychology*, 10(2010): 18-31.
- Hossain, S., Anjum, A., Uddin, M. E., Rahman, M. A. and Hossain, M. F. (2019). Impacts of socio-cultural environment and lifestyle factors on the psychological health of university students in bangladesh: A longitudinal study. *Journal of Affective Disorders*, 256: 393–403. Available: <a href="https://doi.org/10.1016/j.jad.2019.06.001">https://doi.org/10.1016/j.jad.2019.06.001</a>
- Karal, H., ÇEbi, A. and Pekşen, M. (2010). Student opinions about the period of measurement and evaluation in distance education: the difficulties. *Procedia Social and Behavioral Sciences*, 9: 1597–601. Available: https://doi.org/10.1016/j.sbspro.2010.12.371
- Lee, J. (2020). Mental health effects of school closures during COVID-19. *The Lancet Child and Adolescent Health*, 4(6): 421. Available: <a href="https://doi.org/10.1016/s2352-4642(20)30109-7">https://doi.org/10.1016/s2352-4642(20)30109-7</a>
- Macher, D., Paechter, M., Papousek, I. and Ruggeri, K. (2012). Statistics anxiety, trait anxiety, learning behavior, and academic performance. *European Journal of Psychology of Education*, 27(4): 483-98. Available: <a href="http://www.jstor.org/stable/43551094">http://www.jstor.org/stable/43551094</a>
- Racine, S., Miller, A., Mehak, A. and Trolio, V. (2021). Examining risk and protective factors for psychological health during the COVID-19 pandemic. *Anxiety, Stress, and Coping*: 1–17. Available: <a href="https://doi.org/10.1080/10615806.2021.1958789">https://doi.org/10.1080/10615806.2021.1958789</a>
- Roy, D., Tripathy, S., Kar, S. K., Sharma, N., Verma, S. K. and Kaushal, V. (2020). Study of knowledge, attitude, anxiety & perceived mental healthcare need in Indian population during COVID-19 pandemic. *Asian Journal of Psychiatry*, 51: 102083. Available: <a href="https://doi.org/10.1016/j.ajp.2020.102083">https://doi.org/10.1016/j.ajp.2020.102083</a>
- Schouten, K. A., de Niet, G. J., Knipscheer, J. W., Kleber, R. J. and Hutschemaekers, G. J. (2015). The effectiveness of art therapy in the treatment of traumatized adults: a systematic review on art therapy and trauma. *Trauma Violence Abuse*, 16(2): 220-28.
- Unger, K. (2007). *Handbook on supported education: Providing services for students with psychiatric disabilities.*BookSurge Publishing: Charleston, SC.